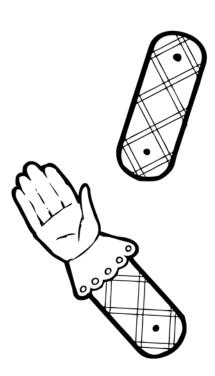
Nutcracker Prince Jointed Paper Doll



1. Print on Cardstock

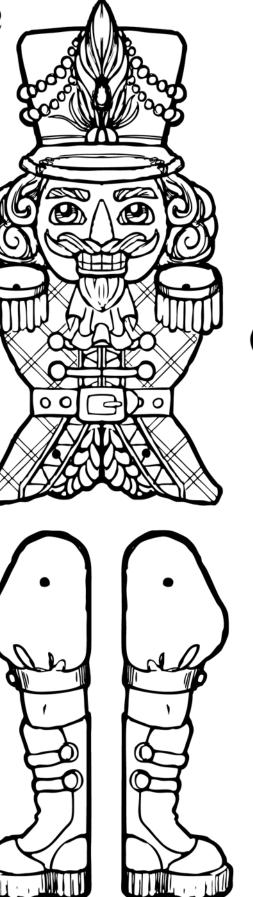
2. Color & embellish with glitter

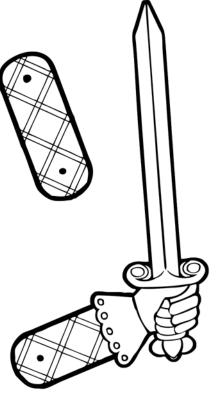
- 3. Flip over and paint back with acrylic paint
- 4. Cut out pieces

5. Punch holes at black dots with 1/16 inch hole punch

6. Assemble using small brass beads at joints

7. Punch holes at top if desired and thread on string for hanging





©Brigid Ashwood 2010 www.brigidashwood.com

For personal use only. Commercial use prohibited.